Trip to Hokkaido By Yuki, Krishay, Lin and Hisato

Places we want to go and why we want to go and We wanted to go to Hokkaido because we never went there before, and there are lots of places we want to go such as,

- 1. Ishiya chocolate Factory
- 2. Hokkaido Museum of Modern Art
- 3. Hokkaido University Botanical Ga
- 4. Otaru Music box museum
- 5. Sato land(Amusement Park)
- 6. Otaru, the most beautiful port city in
- 7. Moerenuma Park
- 8. North Safari Adventure Sapporro





Day 1

- 7:00 Meet at the Haneda airport
- 7:30 Check in
- 8:40 Ride the plane to Shin Chitose airport
- 10:20 Arrive at the Shin chitose airport
- 11:05 Eat at the Hokkaido ramen dojo(inside the airport)
- 12:05 Leave airport
- 1:00 Arrive at Sapporo prince hotel and leave our luggage there
- 1:30 Arrive at ishiya chocolate factory
- 3:30 go back to hotel check in and get our luggage
- 3:40 free time
- 7:00 dinner at hotel restaurant.
- 10:00 lights out

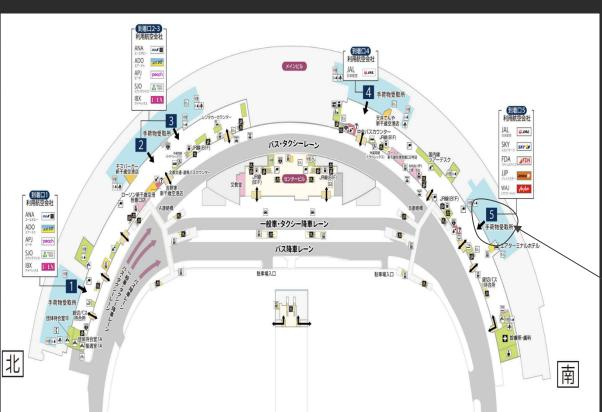
The Airport; 7 : 30 to 8: 40

We will meet at Haneda airport second floor information center at 7:30

We will depart at 8:40 and will arrive at Shin-Chitose airport at 10:20. It will take about 1 hour and forty minutes.



Day1: Arrive at Shin-Chitose Airport : 10:20



When we arrive at the airport, we will get our luggage at arrival gate 5.

Then go to hokkaido ramen dojo at 3rd floor by an escalator. By 11: 30 we should leave to go to hotel.

Day 1 : Go to hotel

- We will go to the hotel by train.
- We will get on the train at the airport and drop off at Sapporo station.
- There is free bus service from sapporo sta. to the hotel, or we can walk.
- It will take about total of 1 hour to get to hotel from airport.
- The cost is 1680 yen



Free WI-FI Sapporo Prince hotel Breakfast/Dinner



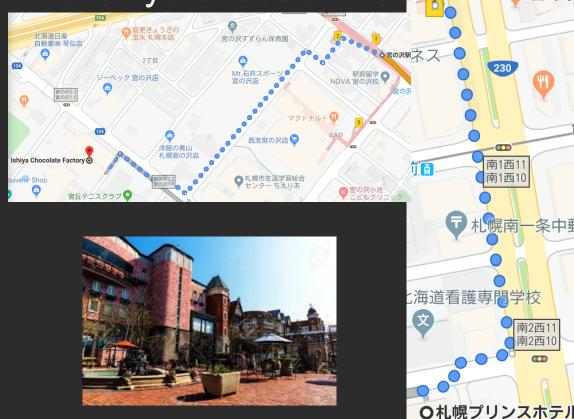


The cost : 3,000 if the meals are not included. 8,000 per night per person if breakfast and dinner included.



Day 1: 12:00 - 1:00 Go to Ishiya chocolate fac

- We will go to chocolate factory by train and walk
- cost of train = ¥290
- The reason is many of our classmates loves chocolates and we want to have fun.
- It will take about 30 to 40 minutes from hotel



丁目駅

Day 1 go back to hotel 1:30~3:30

- 1. We will start going back to hotel in 3:30.
- 2. After check-in, we will have free time until its dinner.
- 3. The cost of hotel will be about 8,000 per night per person (breakfast and dinner included).
- 4. 7:00: Dinner at buffet restaurant
- 5. 8:15: Finish Dinner
- 6. 8:30-9:30 go to Odori park/hang out
- 7. 9:30 walk back to sapporo prince hotel
- 8. 9:45- arrive/prepare to sleep
- 9. 10:00 sleep

Day 1: 8:30~9:30

4 min (300 m)

via unnamed roads

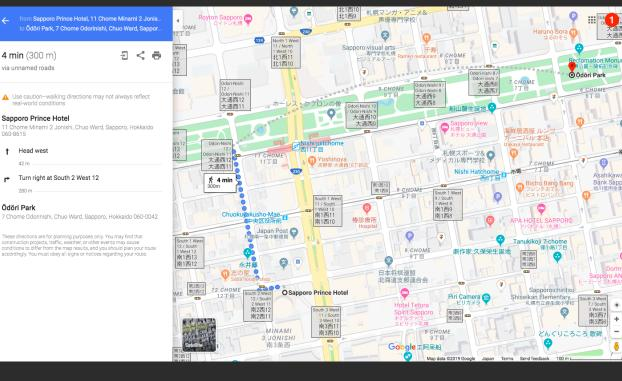
real-world conditions

Head wes

•



This is the picture of Odori park



The reason why we want to go to Odori park is because it looks beautiful in the night, and we wanted to see the Odori Park in the night at our own eyes.

Day 2 Schedule($\frac{1}{2}$)

7:00 Wake up

8:00 go to breakfast at hotel restaurant

9:15 start going to Hokkaido Museum of Modern Art.

9:30 arrive at museum and explore

11:00: start to go back to hotel.

11:30: get ready for fishing.

11:45 go have lunch at hotel 2,200 yen

12:50 goto Sapporo station and wait for bus

1:00 leave sapporo station.

Day 2 Schedule(2/2)

1:40 arrive at fishing place/start fishing

3:45 finish fishing and go back to bus

4:30 arrive at sapporo station and walk back to hotel

4:45 arrive at hotel and free time/rest

7:00 dinner

9:45 lights out

Day 2 Morning and Museum

We will wake up at 7:00

Go have breakfast at restaurant at the hotel.

Finish breakfast at 8:15.

9:15: Reach to Hokkaido modern art and Explore the Museum. Fare:

Adult: ¥510

Students: ¥250



Map of Hotel to Hokkaido modern art mueseum

11:00 Leave Art museum and reach


Day 2 Fishing



- The reason why we want to go there is the fish we are going to fish have to be at cold aeras, and hokkaido is cold.
- 12:30 We have to go to Sapporo station (lawson) at north exit and wait for the bus.
- 1:00 Ride the bus to the fishing place.
- 1:40 arrive at fishing place, and the staff there will tell us how to fish
- The fish that we are going to fish is called sme
- cost: 6,500 yen per person
- 15:45 finish fishing and go back to Sapporo state
- 16:30 Arrive at Sannoro Station and do back to hotel



Day 2 : Night



After Dinner, We have free time. We can indoor activities such as monopoly, risk, and many more for 1 and half hour. Then, lights out and go



Day 3 : Morning

7:00 Wake up

8:00 breakfast

9:00 finish breakfast

9:00 prepare to leave

10:00 check out/head to otaru music box museum (train to museum;620 yen)

11:00 arrive at minami otaru station/walk to Otaru Music box museum

(there is coin locker at Otaru station)

11:15 Start exploring

12:30 Start going to the airport

Day 3:

Train to airport 2,230 yen per person



The reason why we want to go here is because it will be a great chance to hear music box, and we can make



Picture of Minami Otaru sta to museum

Day 3 Airport lunch

We will eat in the food court because there is many options to eat. There is vegetarian food.



The amount of money you will need in food court:around 1000 yen

We will eat from 1:30 to 2:30

Day 3 : Go back to tokyo

A	

3月6日(金) · 16:15 発 17:55 着 スカイマーク 1時間 40分 CTS-HND

2:00 to 2:30 airplane check-in and leave our luggage

4:15 ride the plane to tokyo

5:55 arrive at Haneda Airport

Goodbye and go to our homes.

Airplane details:

 \sim

直行便

Cost: 8,660 yen

Company: Skymark

Total cost for 3 days: around 48,380 yen		
Day 1		Day 2
	DAY 3	
¥ 19,920 in total total	¥ 6,750 in total for	¥ 11,510 in
Airplane¥ 8,660 ¥620	students and ¥ 7,010 fo	r train to music boxmuseum:
lunch:around ¥ 1,000 Chitose Airport:¥2,230	adult.	train to
hotel: ¥ 8,000	Hotel: ¥ 10,200	yen

Preaction

Temperature:

Average: 1C

Highest : 5C

Lowest:-1C

Things to Bring:

muffler/ warm clothes/ Winter hat/

money/pasmo/suica

Heating pack

The End

Thank you for listening/ watching